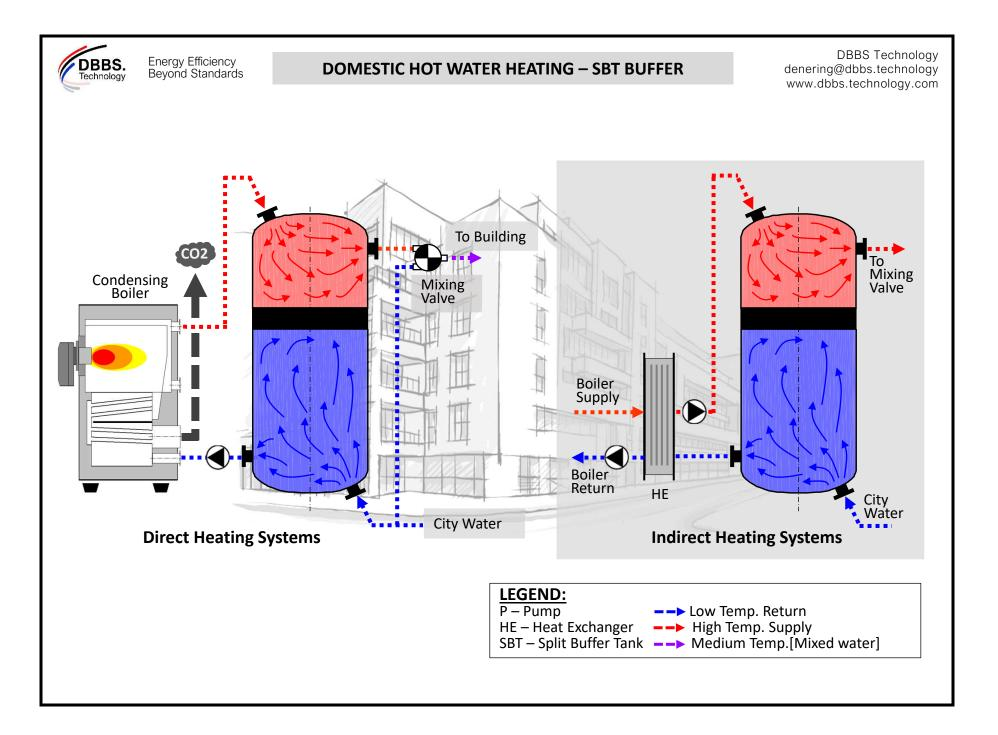
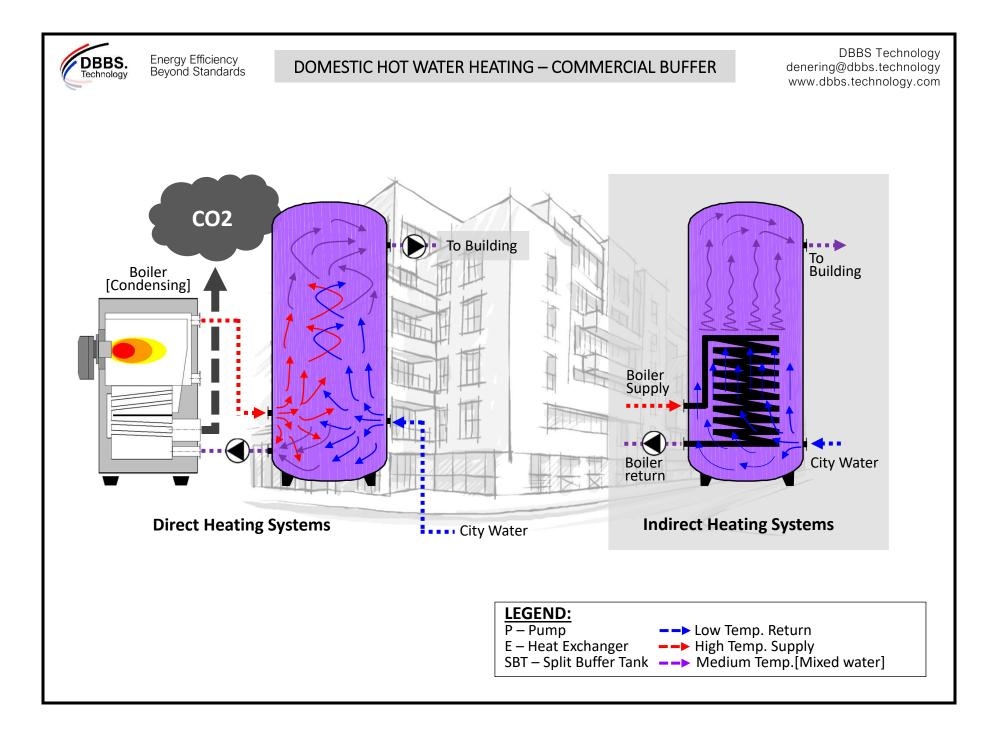




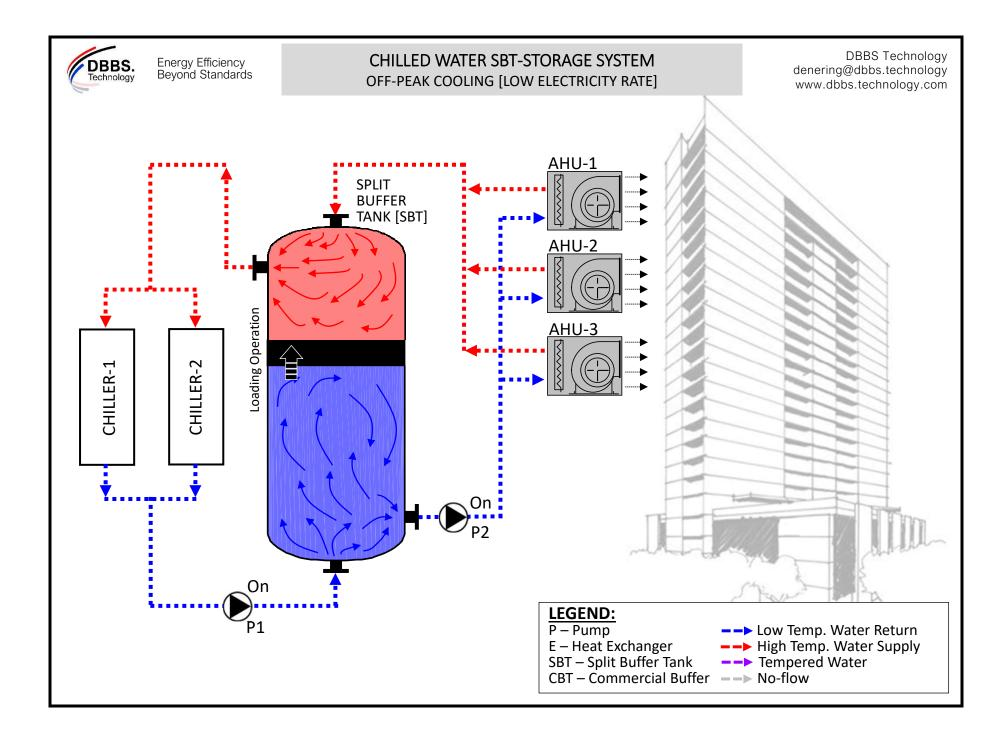
- Sustain boiler efficient operation [≈ 95%] 24/7/365 due to actual Steady State Efficiency supply/return system conditions, reducing Natural Gas bills [up to 50%].
- Reduces up to 40% HVAC related electricity usage (16% of building energy cost), from pumping and Air Handling Units [AHU] operation at low $\Delta T \approx 20^{\circ}C/10^{\circ}C$. New system operation will run at higher more efficient $\Delta T \approx 40^{\circ}C/50^{\circ}C$.
- Reduces maintenance cost due to boiler over-firing/cycling, very common in poorly designed boiler plants.
- Regain boiler(s) lose capacity on retrofitted buildings [from boiler operation at customary $\Delta T \approx 20^{\circ}C/10^{\circ}C$ temperature differential operation, compared to $40^{\circ}C/50^{\circ}C$ Zero-Mixing operation].
- Improve system economy by eliminating boiler-cycling due to the lack of system thermal-mass and loops temperature-censoring and control, specially on primary-only systems.
- Improve building comfort levels at lowest CAPEX.
- Improved Building heating and DHW capacity at Lower CAPEX, with higher NPV, ROI and shorter payback on energy efficient retrofit,
- Reduces oversize equipment on new facilities ancillary equipment, pumping, and piping network sizing (on both primary and secondary loops). Lowering capital investment cost, as well as future energy bills and maintenance costs relevant to operations,
- Reduces exposure to Carbon tax levy,
- Reduced GHG emissions, opening opportunities for Carbon Credits on new retrofits,

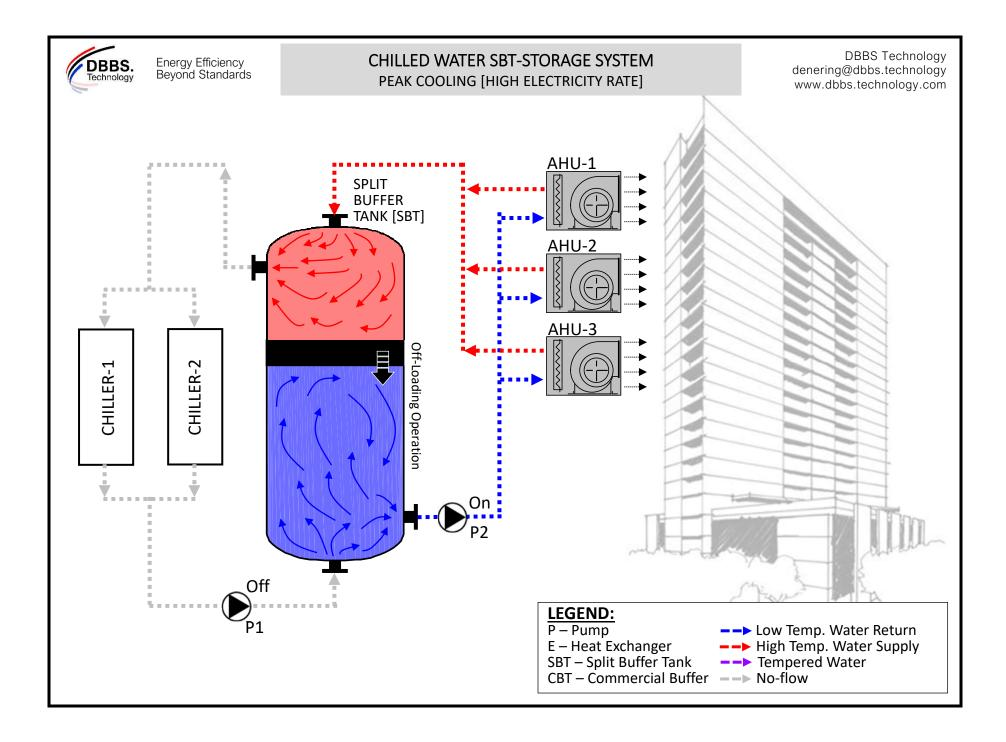






- Replacing existing boiler-direct/indirect heating [operating with conventional commercial buffers/water heaters] with new boiler-SBT doubles hot water production capacity.
- Condensing-boiler/SBT system operation installation increase energy efficiencies by 40% due to higher $\Delta T \approx 40^{\circ}$ C/50°C operation, compared to $\Delta T \approx 10^{\circ}$ C/20°C.
- New SBT on-stream control optimize hot water tank capacity by overcoming inefficient hotwell temperature censoring on conventional commercial tanks.
- Reduce boiler wear and tear maintenance costs caused by short-cycling.
- Allow seamless building-heating/DHW operation. Many building heating/DHW integrated systems impose DHW high-temperature requirements to the building's secondary heating system, forcing boilers to continuously operate on non-condensing mode.
- Reduce CO₂e emissions from boiler-DHW inefficient operation.
- Improve cash flow opportunities from reduced CO2 emissions.

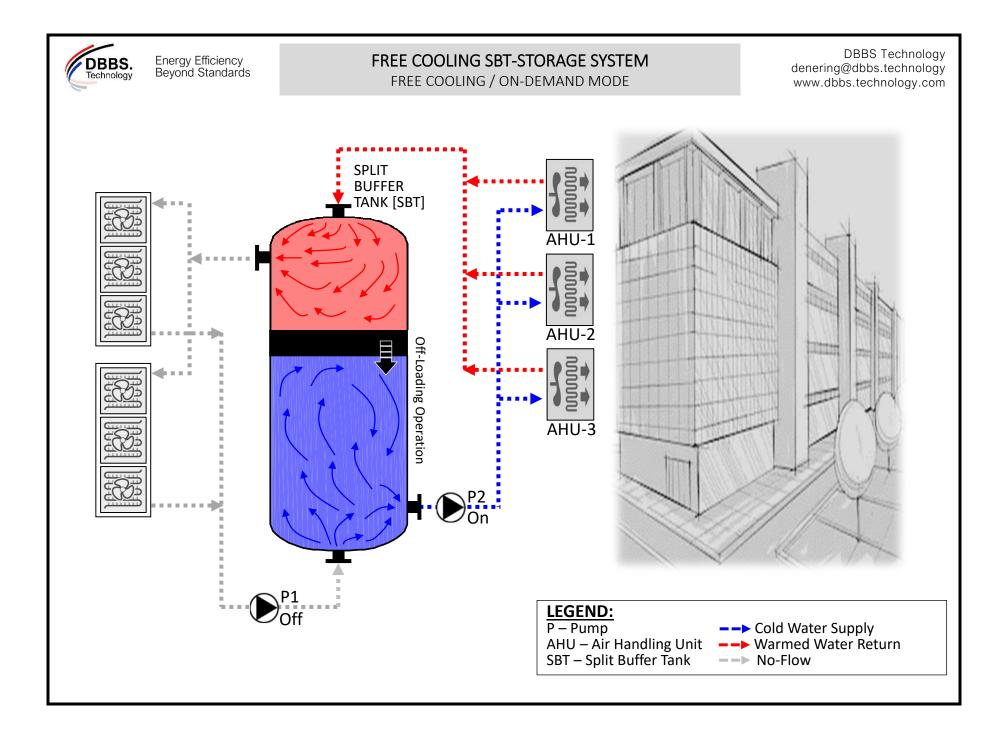


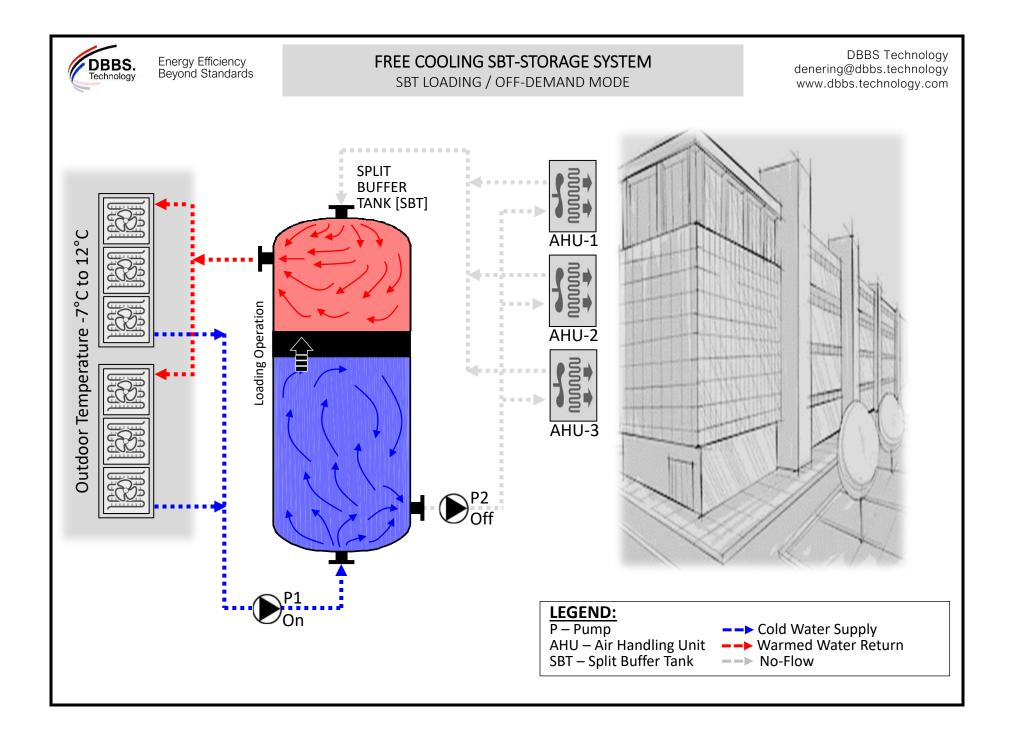


DBBS

DBBS Technology denering@dbbs.technology www.dbbs.technology.com

- Chilled Water SBT-Storage System for off-peak cooling is a proven, simple and practical solution to rising energy costs. SBT-storage gets charged during the Off-peak time periods where electricity rates are as low as 50% of peak rate cost.
- Chilled Water SBT-Storage System smooths peak/off-peak chiller(s) operation improving system energy performance. By reducing unnecessary water recirculation through the evaporator, something very common in conventional storage systems, chillers on/off and overrun operation can be mitigated.
- SBT-Storage System installation for facility expansion is a reliable and economical decision since cooling capacity can be increase by 30-50% without significant CAPEX investment on new chiller(s) addition. In this case, SBT-storage will only serve average loads while existing plant can support peak demands.
- In locations with temperature oscillations between -7°C to 12°C SBT-Storage Systems can provide significant opportunities for energy savings on air-conditioning operation through Free Cooling.
- Data centers SBT/Zero-Mixing operation facilitates raising supply and return temperatures to generate free cooling opportunities without compromising computer room functionality. ASHRAE (Class 1 & 2) still well within the recommended data centre upper operating temperature of 27°C (80.6°F).





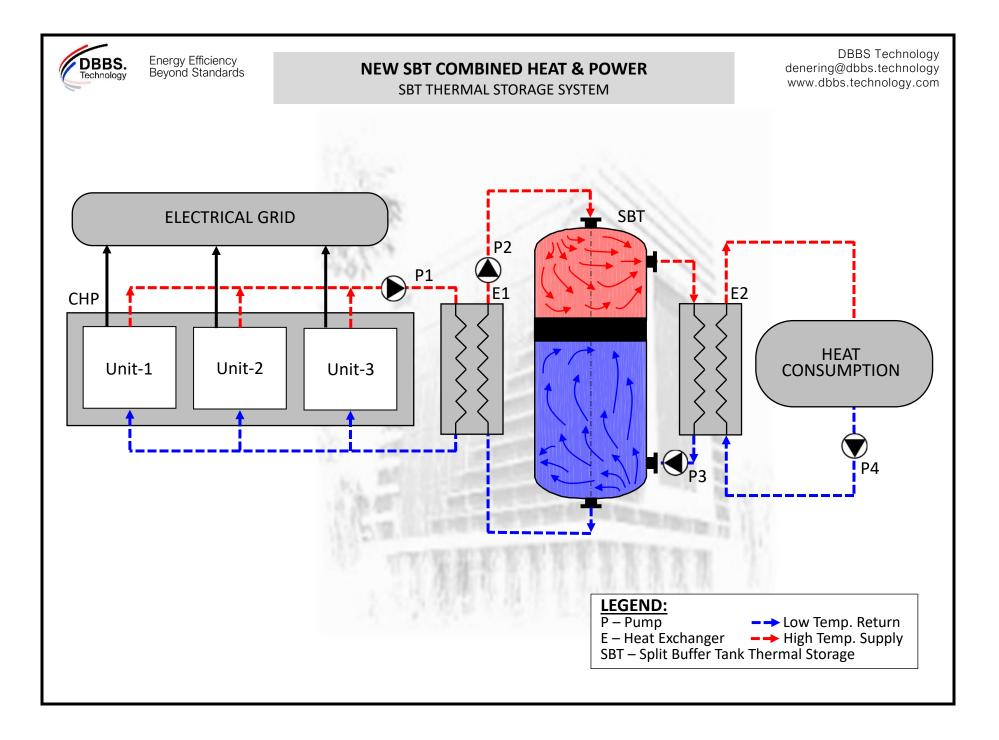


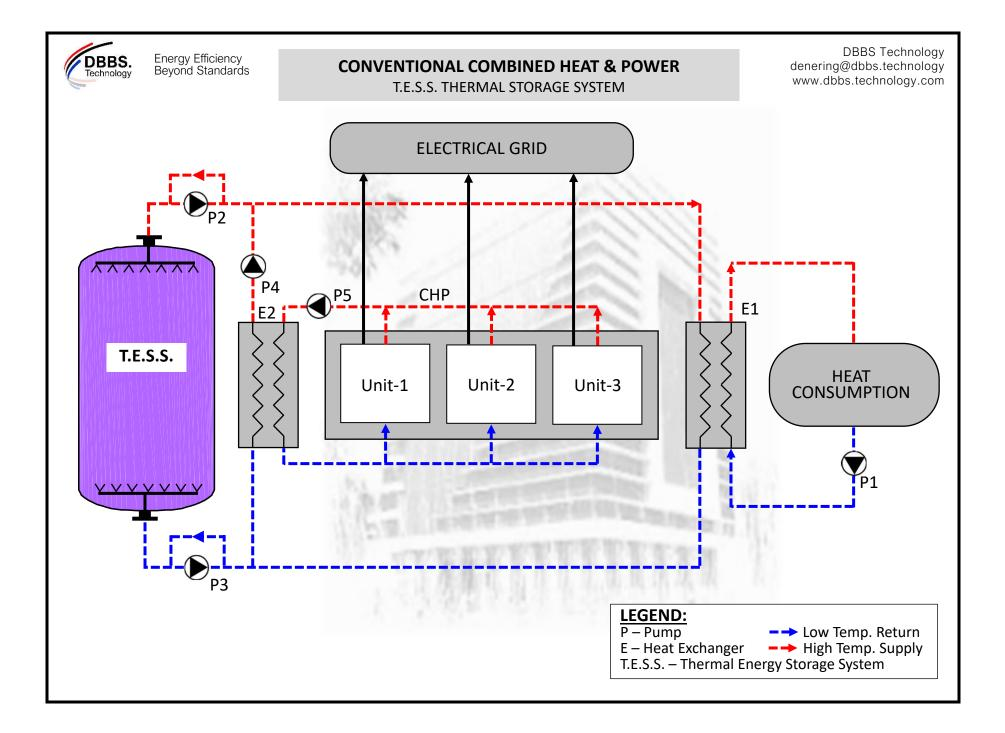
Energy Efficiency Beyond Standards

FREE COOLING SBT-STORAGE SYSTEM ADVANTAGE

DBBS Technology denering@dbbs.technology www.dbbs.technology.com

- In locations with temperature oscillations between -7°C to 12°C SBT-Storage Systems can provide significant opportunities for energy savings on air-conditioning operation through Free Cooling.
- Data centers SBT/Zero-Mixing operation maximizes raising supply/return temperatures DIFFERENTIAL generating free cooling opportunities without compromising computer room functionality. ASHRAE (Class 1 & 2) still well within the recommended data centre upper operating temperature of 27°C (80.6°F).





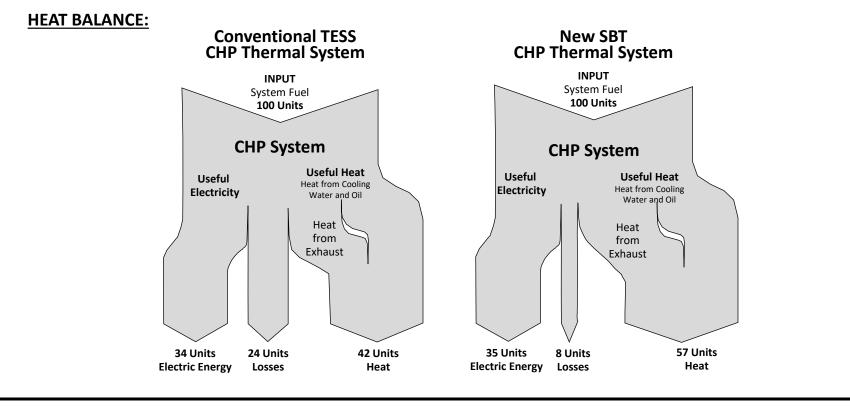


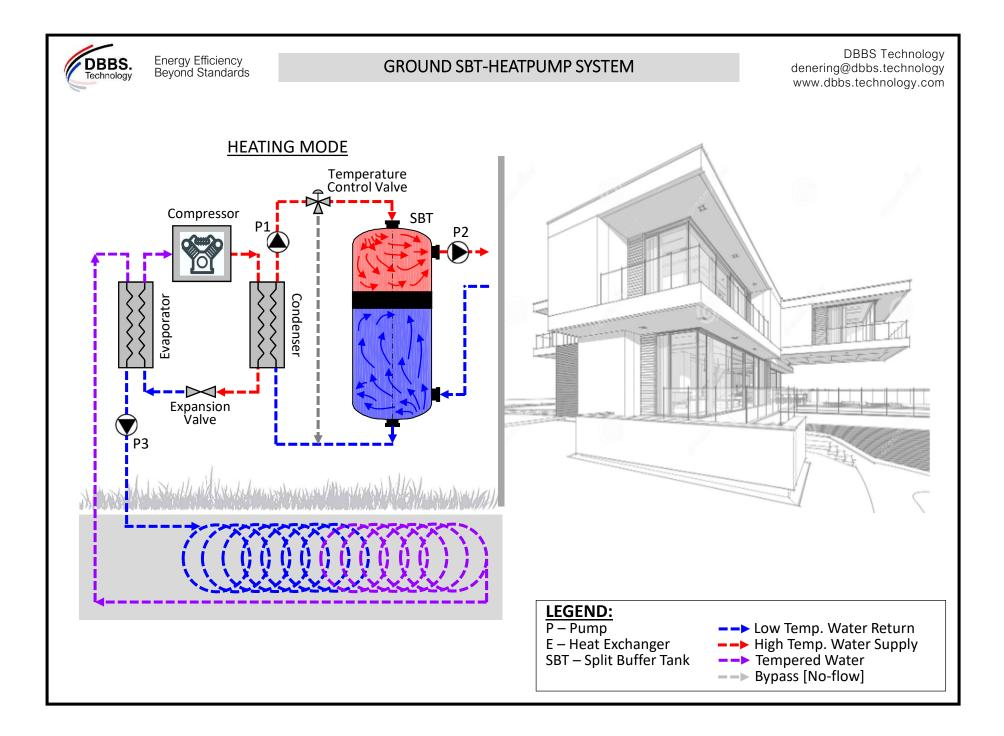
Energy Efficiency Beyond Standards

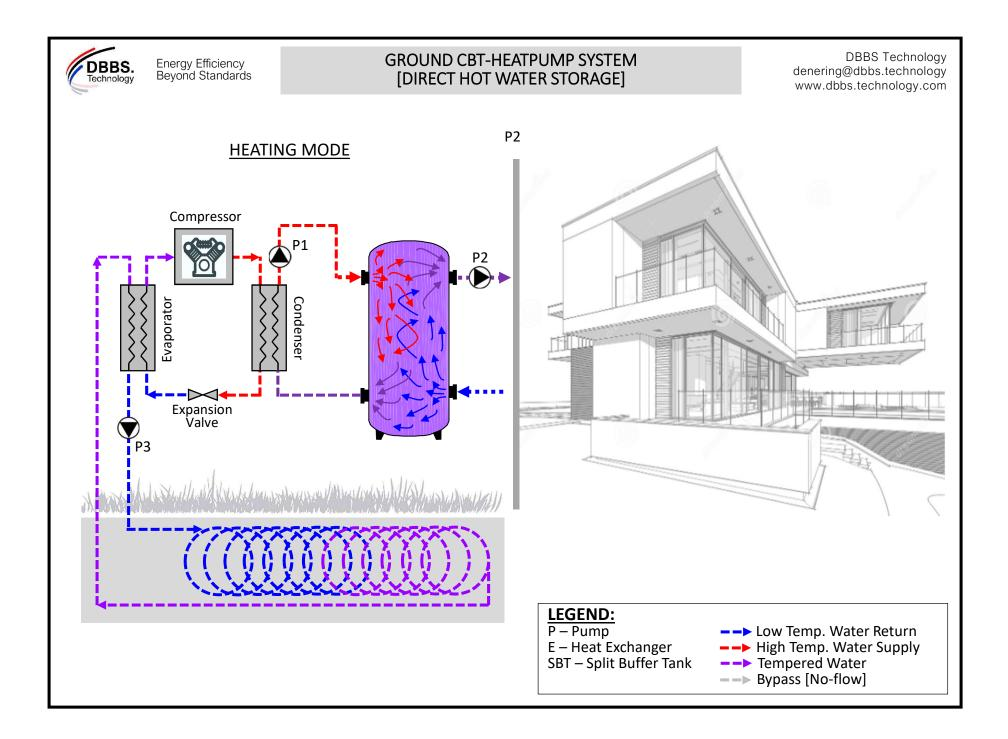
CHP SBT-SYSTEM ADVANTAGES

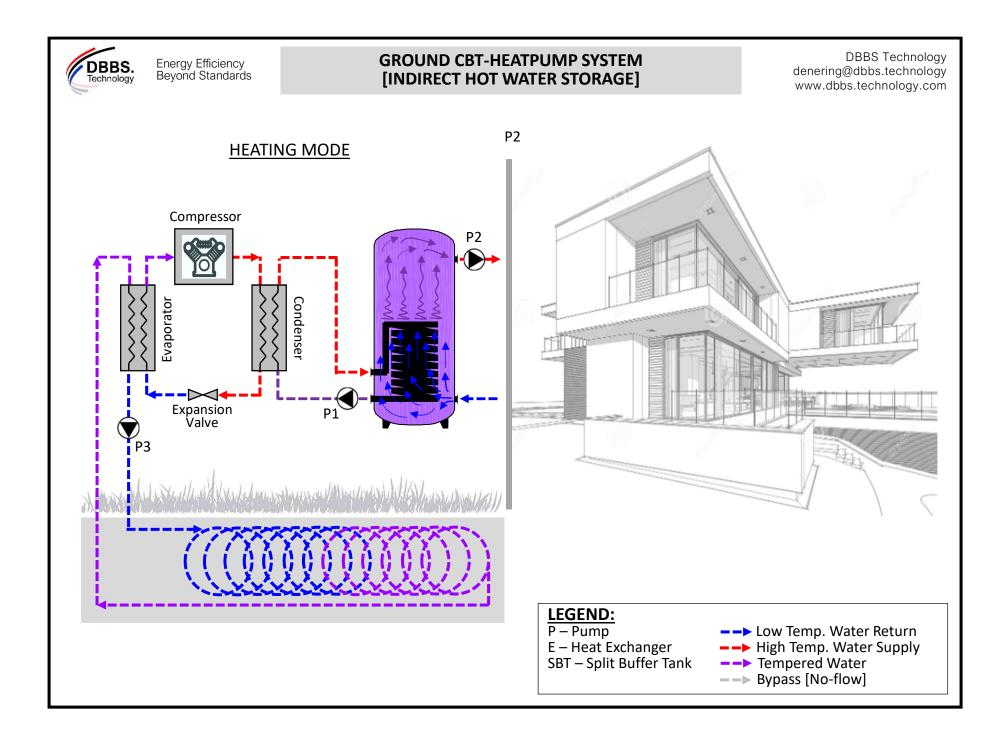
DBBS Technology denering@dbbs.technology www.dbbs.technology.com

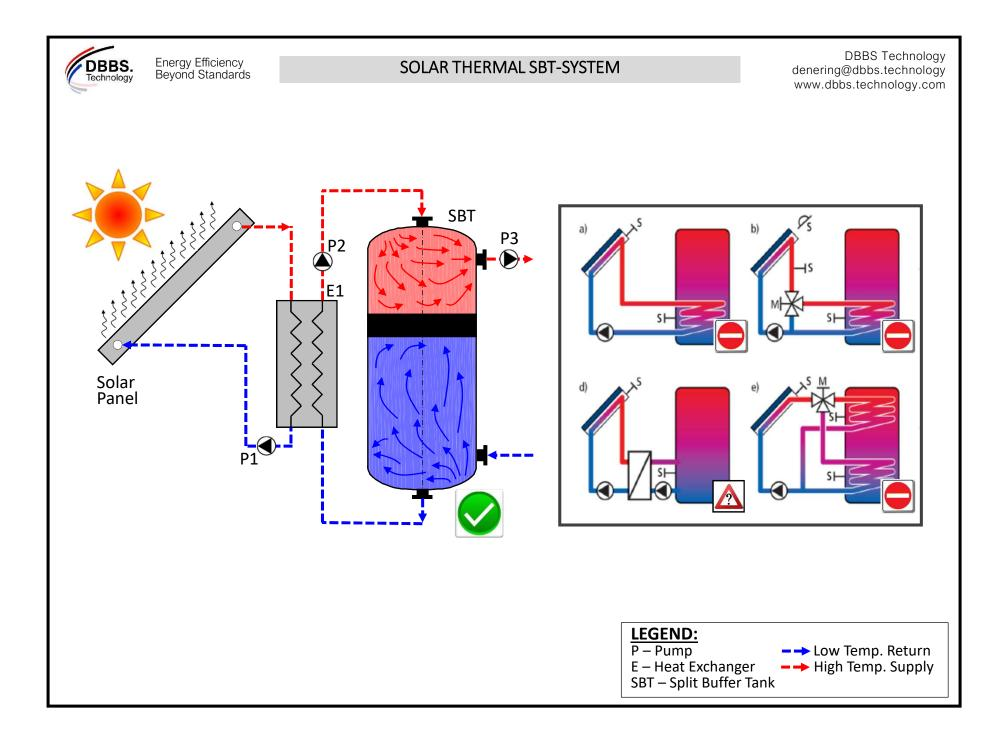
- The SBT/ZERO-MIXING improves overall plant thermal efficiency by eliminating heat-transferring diminishingreturns due to Water-Mixing during the reheating and storing process in commercial TESS buffers.
- Improve overall CHP system performance/economy due to doubling thermal-mass storage [CHP SBT-System runs at $\Delta T \approx 40^{\circ}$ C/50°C compared to customary $\Delta T \approx 10^{\circ}$ C/20°C].
- Reduced conventional CHP-system hydronics oversize [including, piping & valves, pumps and VSDs].
- CHP SBT-System creates opportunities for greater CO2 emissions reductions.







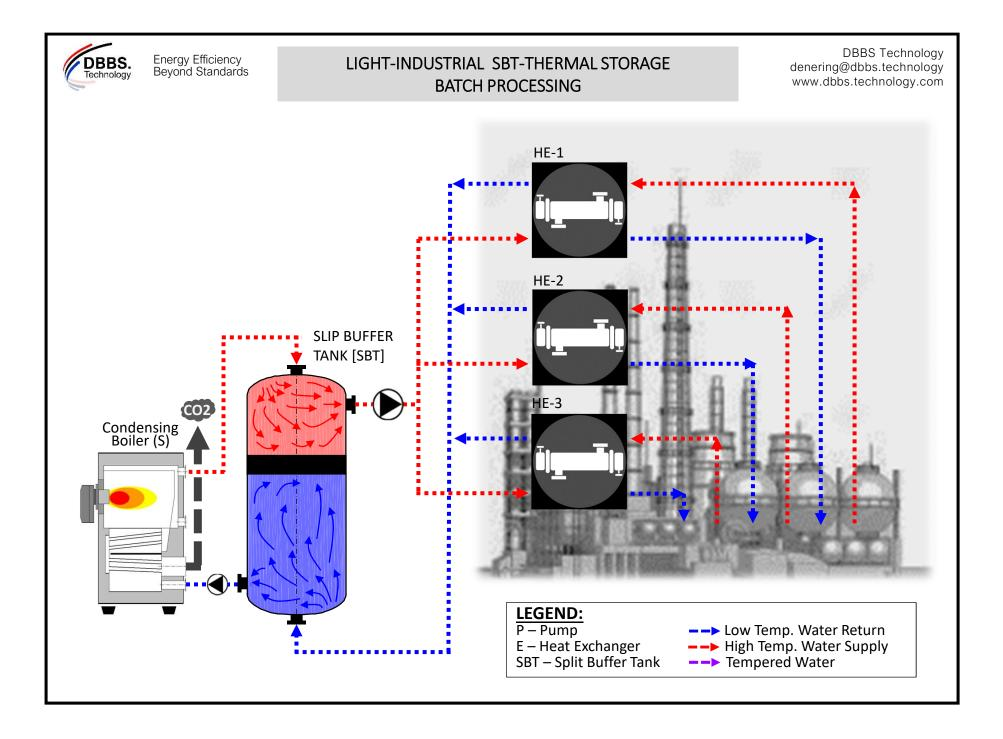


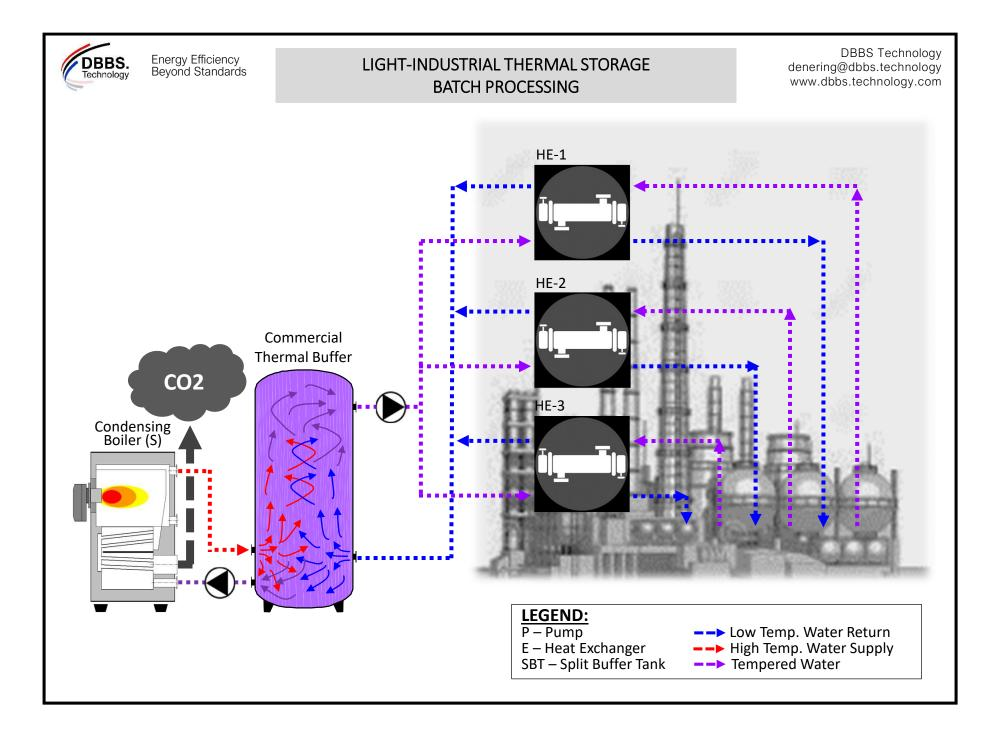


DBBS. Technology Efficiency Beyond Standards DBBS Technology denering@dbbs.technology www.dbbs.technology.com

- Solar Thermal SBT System improves system economy by operating at much higher water temperature differential [40°C/50°C compered to conventional 10°C] for maximum solar panel adsorption/output and greater SBT thermal-mass storage.
- Solar Thermal SBT System provides better boiler economy. SBT thermal storage/ZERO MIXING concept integration into HVAC-solar operation maximizes panel energy output at any outdoor condition, increasing system solar fraction and therefore reducing supplemental boiler heat.
- Solar Thermal SBT System allow faster response to solar availability [compared to conventional passive heating systems] for improved year around performance. SBT/Zero-Mixing uses heat transfer force-to-force convection on E1 [20-times more efficient] compared to configurations a, b, d, and e, which relay on inefficient/ineffective force-to-natural convection process.
- Solar Thermal SBT System improves fluid thermal-mass density transportation with hydronic [piping, valves, and pumping] equipment 50% oversize reduction on newly designed facilities, slashing capital investment cost by half, and improving project PV, ROI and payback. SBT integration enables higher temperature system/storage differential ΔT≈ 40°C/50°C, compared to customary ΔT≈ 10°C/20°C.
- In new retrofits it reduces CO2 emissions creating opportunities for positive cash flow from carbon credits

DBBS. is in the process of developing new solar panel technology incorporating the new Zero-Mixing concept into flat panel evacuated tube designs. The new technology will also include improvements to hydronics and system controls to support a more efficient higher-temperature differential operation. Conventional systems operates at customary $\Delta T \approx 10^{\circ}$ C.







Energy Efficiency Beyond Standards

INDUSTRIAL SBT-THERMAL STORAGE ADVANTAGE

DBBS Technology denering@dbbs.technology www.dbbs.technology.com

SBT-Thermal Storage improves batch-process thermal efficiency by eliminating water mixing during storage and release operation. This alone can greatly increase process output economy in industrial settings that are so dependent on heat-production processing and storing. Suggested SBT-Storage and flat-plate heat exchanging configurations favor more efficient full force-convection heat-transfer operation with much higher temperature differential between exchanging fluids (for greater energy-density transportation), doubling the thermal storage capacity of a conventional [Thermal Energy Storage System] **TESS** tanks.